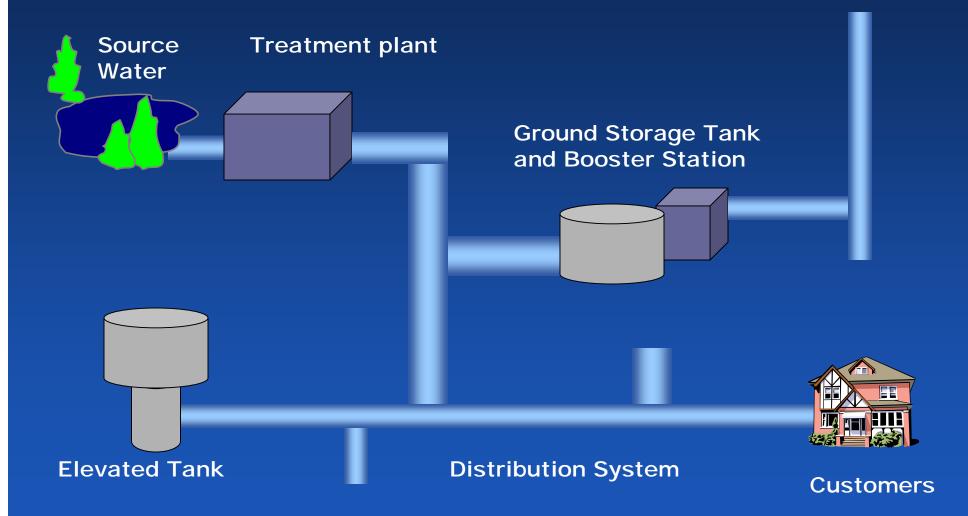
# Distribution Systems: The Next Frontier

Vanessa Speight Malcolm Pirnie, Inc.

> MALCOLM PIRNIE

INDEPENDENT ENVIRONMENTAL ENGINEERS, SCIENTISTS AND CONSULTANTS

#### Water Distribution System



# Water Distribution Serves a Variety of Purposes

- **§** Drinking water
- **§** Domestic use
- § Fire flow
- § Industrial use
- § Irrigation

# Water Distribution Serves a Variety of Purposes

Often with Conflicting Requirements

- **§** Drinking water
- § Domestic use
- § Fire flow
- § Industrial use
- § Irrigation

- § Uninterrupted service
- § Free of pathogens and chemical contaminants
- § Adequate pressure and flow
- § Maintain disinfectant residual

## Estimate of US Distribution Infrastructure

Distribution System Element	Inventory extrapolated to 2004 US population
Miles of pipe	995,644
Storage tanks	24,276
Hydrants	6,772,910
Service connections	69,545,307
Valves	14,604,767
Expansion of systems, miles per year	5,181
Replacement of pipe, miles per year	3,645
US EPA, 2007	

#### Infrastructure Crisis



- § Estimates to replace infrastructure range from \$77 – 325 billion in next 25 years
  - § Lead service lines: \$10 − 14 billion (1994)
- § US distribution system operation and maintenance budget is \$4.5 billion/year (1994)
- § Water losses range from 10 − 25%
- Infrastructure replacement costs paid primarily by water utility/municipality through customer rates

US EPA, 2007

### Hydraulic Challenges

#### § Maintain pressure

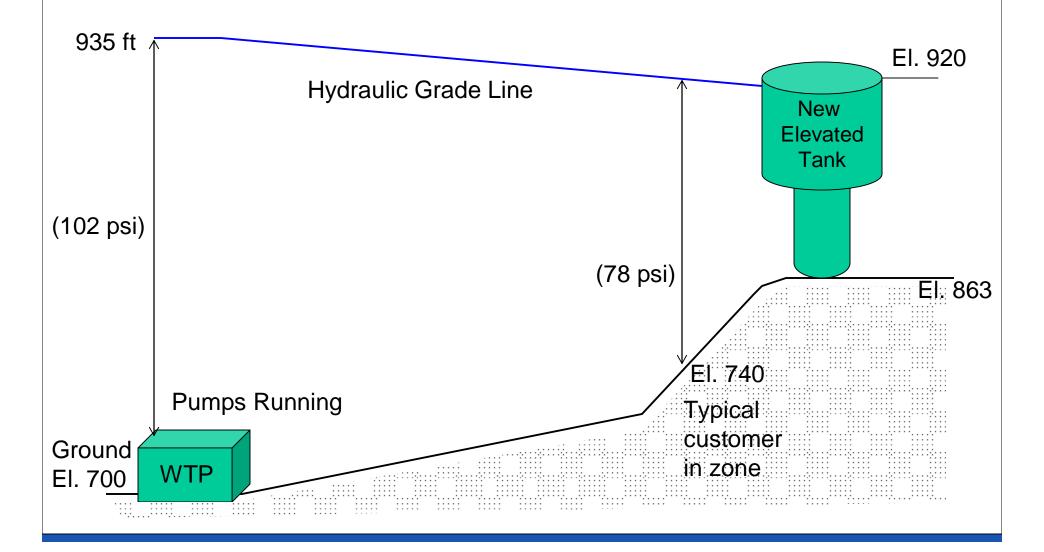
§ Typically minimum of 35 psi is required under normal operation, 20 psi during a fire

#### § Terrain changes

- S Create zones at similar elevations to regulate pressures
- § Storage
  - **§** What is adequate?
- § Pressure surge
- § Widely variable customer demands
- § Emergency situations




#### Example of Pressure Zone Setup



# Potential for Water Quality to Deteriorate

- § Long retention times
- **§** Reactions within the pipes
  - § Within bulk water
  - § At the pipe wall
- § Different pipe materials
- **§** Aging infrastructure
- § External influences
  - **§** Construction activities
  - **§** Customer usage
  - § Household plumbing



#### Water Quality Parameters of Concern

- § Disinfectant residual
  - § Chlorine, chloramine
- § Disinfection by-products
  - § 2 regulated groups of chlorinated by-products
- § Pathogens
  - § Bacterial indicators
- § Lead and copper
- § Taste and odor
- § Corrosion
- § Color

#### Drinking Water Quality in the Media

"Toxic chlorine pollutants were found at unsafe levels"

New Fears Raised Over Safety of DC Water Washington Post July 19, 2007

"Water officials say chlorine toxins likely temporary"

DC Officials Say Tap Water is Safe Washington Post July 20, 2007



www.citizen.org

#### Tools to Address DS Issues

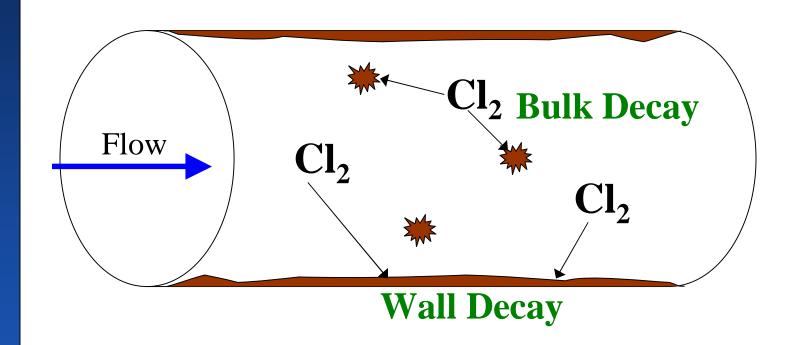
#### § Modeling

- § Hydraulic
- § Water quality
- § Monitoring
  - **§** On-line data collection
  - § Grab sampling
- § Management
  - § Assets
  - § Operational data

### Distribution System Modeling

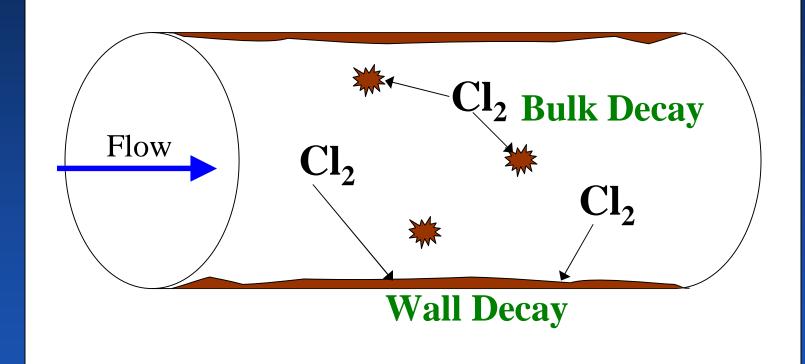
- Simulate flows, pressures, and water quality throughout system
- § Becoming more widely used
  - § Computational power
  - **§** Data collection efforts (e.g. GIS)
- **§** Challenges include:
  - § Accurate data collection for buried infrastructure
  - **§** Estimation of customer demands
  - Solution of operational data for calibration and verification
  - Substitution of fundamental mechanisms for water quality reactions, particularly microbial

#### **Disinfectant Decay Reactions**

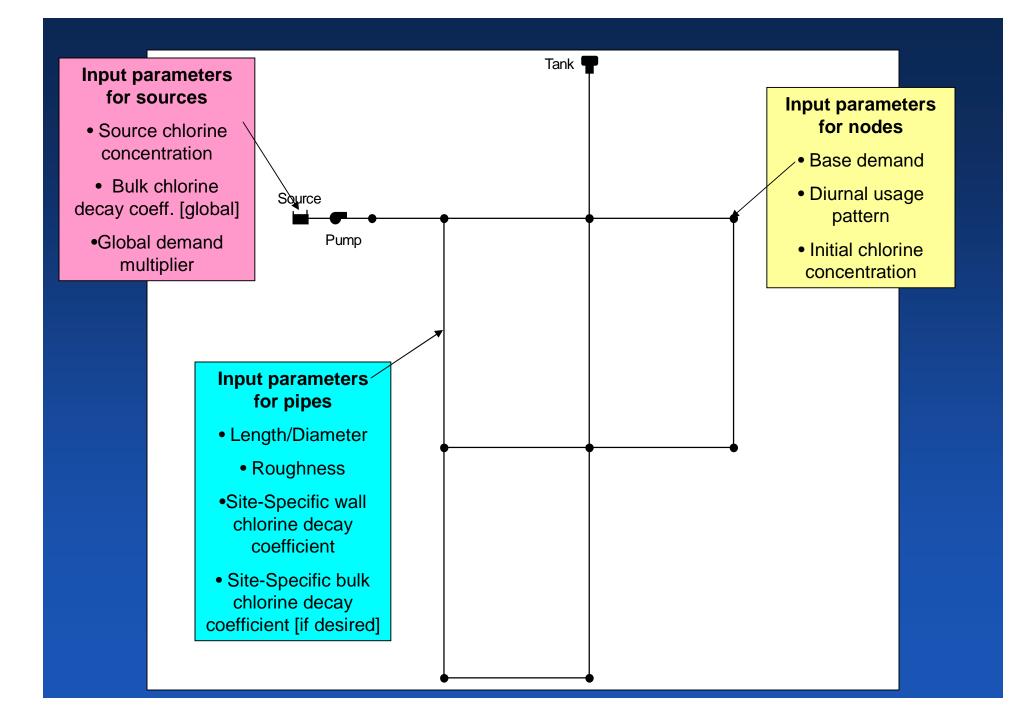


Particle Deposition and ResuspensionBiofilm Attachment, Growth and DetachmentMass Transfer, Effect of Flow Regime on Reactions

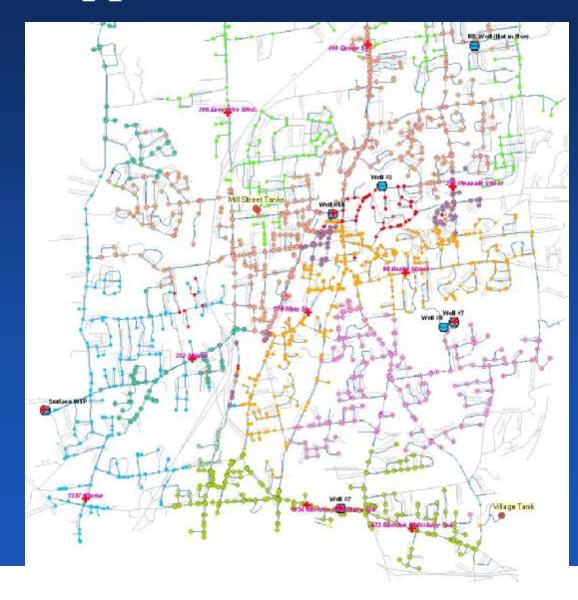
#### Disinfectant Decay Reactions



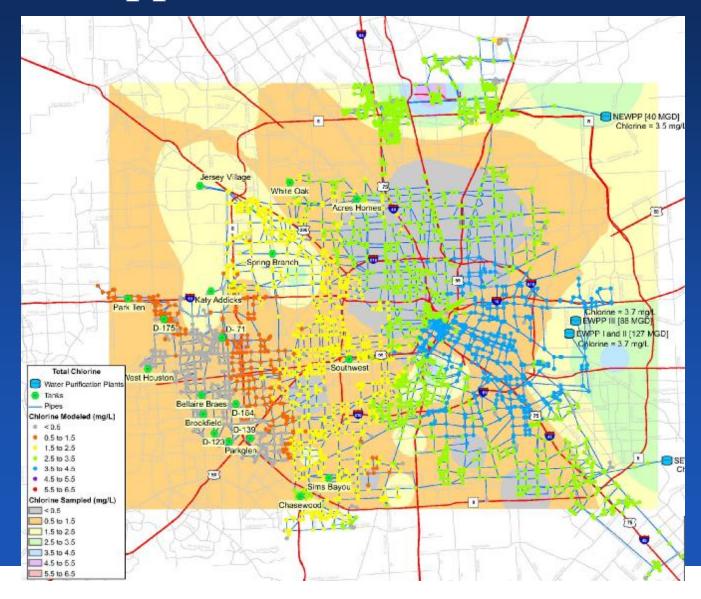
Generally use 1<sup>st</sup> order reactions



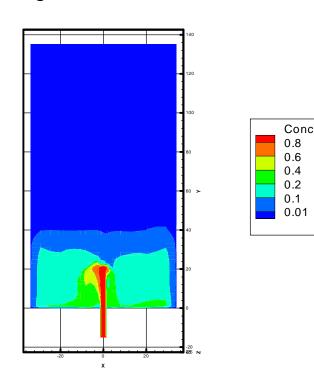
#### Model Application: Zone of Influence



#### Model Application: Chlorine Residual



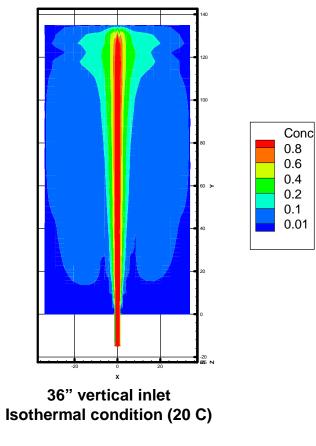
## CFD Modeling Application: Tanks



1 mg/L tracer after 60 mins

#### 36" vertical inlet Tank temp 25 C; Inlet temp 24 C

#### 1 mg/L tracer after 60 mins



### Monitoring

- **§** Hydraulic monitoring (generally continuous):
  - § Flows
  - **§** Storage tank levels
  - § Pressure
- S Water quality sampling for regulatory requirements (generally grab samples):
  - § Disinfectant residual
  - § Microbial indicators (total coliform)
  - § Disinfection by-products
  - § Lead and copper

#### Online Monitoring

- S As technologies advance, online monitoring is becoming more common although cost is still a hurdle to implementation
- § Most utilities monitor hydraulic parameters
- **§** A few utilities monitor:
  - § Disinfectant residual
  - § pH, turbidity, conductivity
- **§** Very few utilities monitor:
  - § Individual contaminants
  - **§** UV, Total Organic Carbon

#### Ongoing Monitoring Research

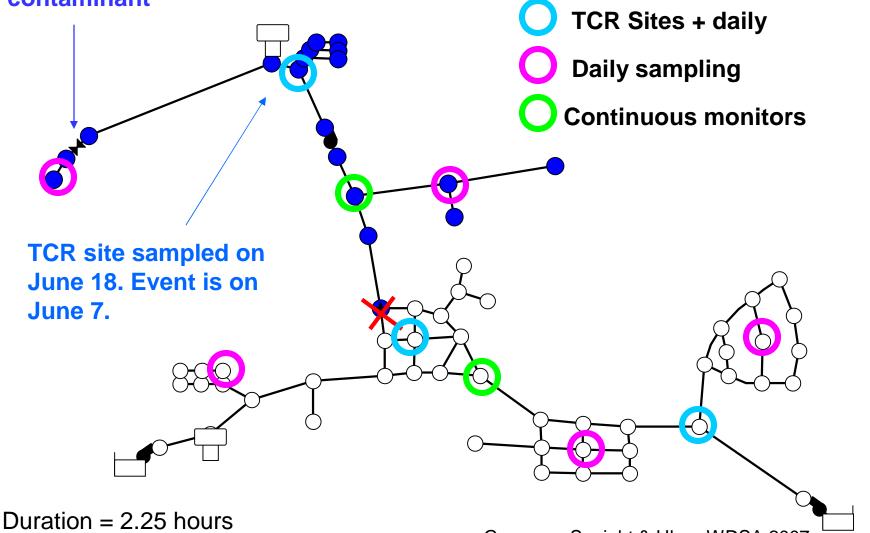
- Security field has led the way in developing online monitoring technology
- Sector Panels of instruments measuring different indicator parameters
  - § Trying to combine the responses from all parameters to identify anomalies
- § Data screening and event detection algorithms
- § Pilot studies to determine challenges in:
  - Installation (e.g. power requirements)
  - § Maintenance (e.g. frequency of service visits)
  - Solution Streams (e.g. syndromic surveillance)

### Ongoing Monitoring Research

- § Incorporating model simulations with monitoring data analysis
- **§** Use of models to determine:
  - **§** Optimal design of monitoring programs
  - **§** Movement of contaminants after an event
  - **§** Impact of different contamination events on customers
  - **§** Emergency response protocols

#### Probabilistic Modeling for Monitoring Plan Evaluation and Design

Blue dots: Path of contaminant



Magnitude = 16000 mpn/min

Grayman, Speight & Uber, WDSA 2007

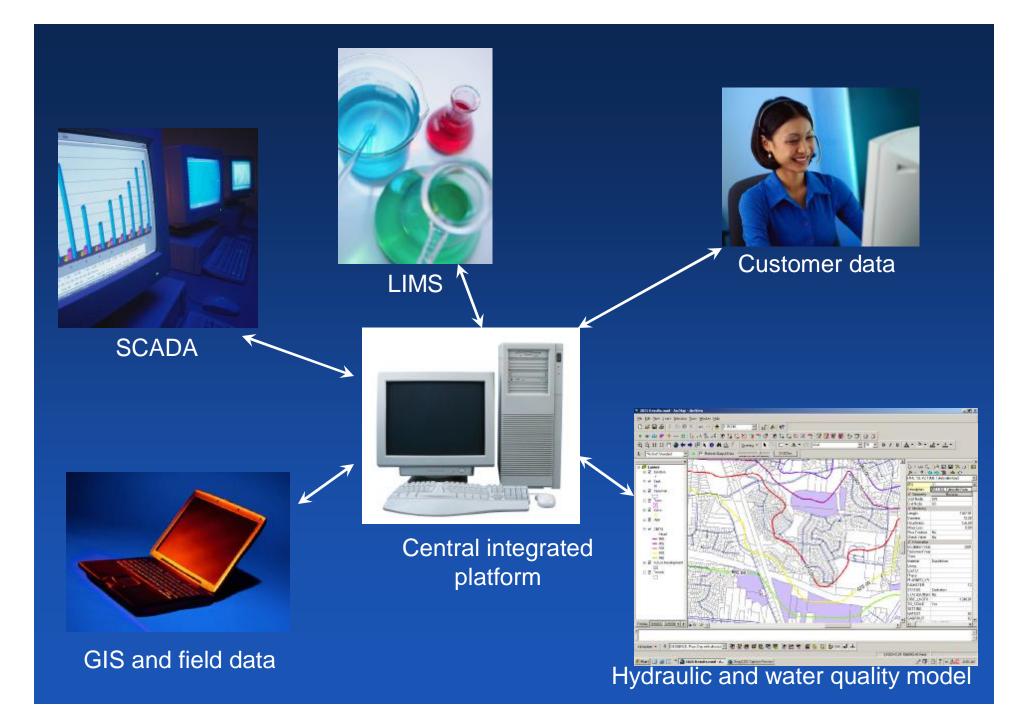
## Results (100 Simulations)

Monitoring Plan	<b>Detect %</b>
3 TCR sites sampled once a month	0
3 TCR sites sampled weekly	1
8 sites sampled weekly	2
8 sites sampled daily	8
8 sites sampled daily with large sample volumes	33
2 continuous monitors	44

Grayman, Speight & Uber, WDSA 2007

#### Management Tools

- § Emerging field related to management of distribution systems
- § Asset management
  - **§** Estimation of remaining service life
  - **§** Tracking of asset status, maintenance history, etc.
  - § Development of capital improvement plans
- § Data management and analysis
  - S Centralizing data streams
  - S Providing access to a variety of parties
  - S Developing intelligent systems to analyze data and look for events



#### Solving Distribution System Problems

- **§** Will require input from a variety of fields:
  - § Materials
  - **§** Water treatment
  - § Hydraulics
  - § Microbiology
  - **§** Water chemistry
  - **§** Data management / analysis
  - § Computational methods
  - § Economics
  - § Public health and public education
  - **§** Risk assessment and mitigation